
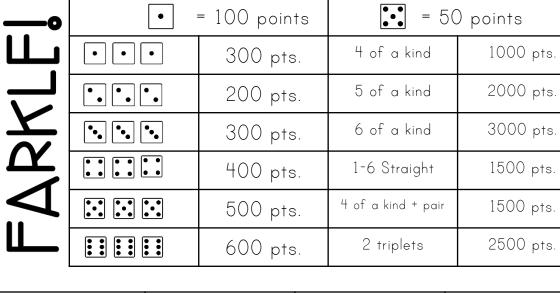


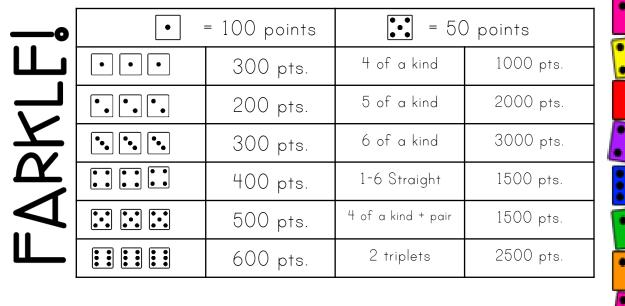
Recording Sheets and Helpful Hints for using Farkle in the classroom



A Third Grade Bookworm Freebie © 2012 Abby Spann

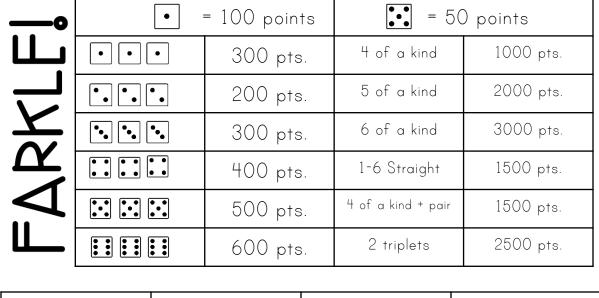


Player 1	Player 2	Player 3	Player 4

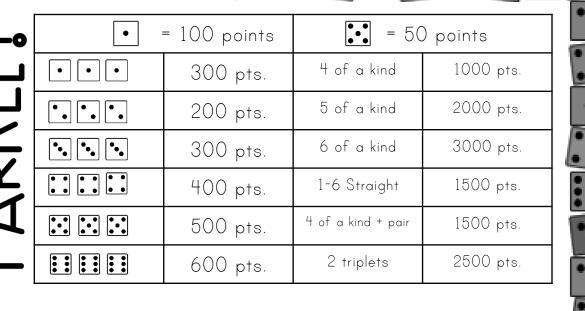


#### Rules to Remember:

- 1. To begin, all players roll one Die. The player with the highest roll begins the game, with play continuing to the left.
- 2. You must score at least 500 points before you can "save" your points and begin recording a score.
- 3. You must remove at least one Die after each roll.
- 4. If you cannot set aside any Dice, that's a FARKLE! You lose your points for that turn only.
- 5. If you use all 6 Dice to create points, you can take an additional turn, but be careful you might FARKLE!
- 6. You begin the final round once someone has reached 10,000 or more points. Then each player gets one turn to try and beat their score.



				Ŀ
Player 1	Player 2	Player 3	Player 4	
				I
				I
				ſ



#### Rules to Remember:

- 1. To begin, all players roll one Die. The player with the highest roll begins the game, with play continuing to the left.
- 2. You must score at least 500 points before you can "save" your points and begin recording a score.
- 3. You must remove at least one Die after each roll.
- 4. If you cannot set aside any Dice, that's a FARKLE! You lose your points for that turn only.
- 5. If you use all 6 Dice to create points, you can take an additional turn, but be careful you might FARKLE!
- 6. You begin the final round once someone has reached 10,000 or more points. Then each player gets one turn to try and beat their score.



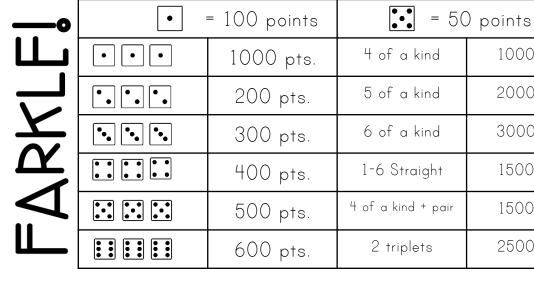
The next four pages are *exactly the* same as the previous four with ONE twist-a-rooney (per a very sweet request).

A roll of 3 ones will earn 1000 points if you play using the next set of pages. I thought it was a fun twist to a game I love playing with my family and my students!

Enjoy!







Player 1	Player 2	Player 3	Player 4

1000 pts.

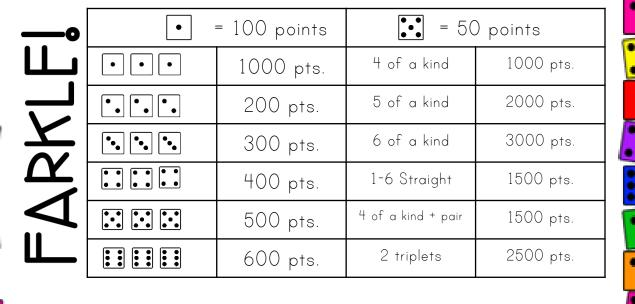
2000 pts.

3000 pts.

1500 pts.

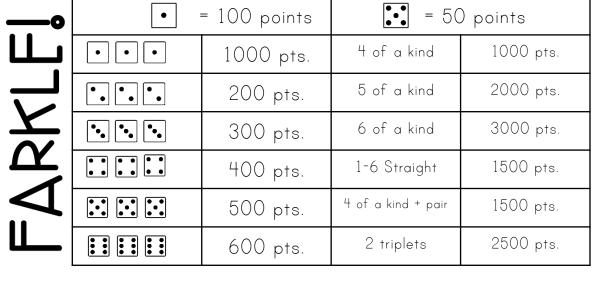
1500 pts.

2500 pts.

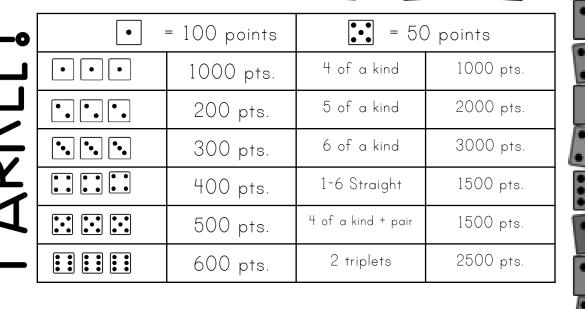


### Rules to Remembers:

- 1. To begin, all players roll one Die. The player with the highest roll begins the game, with play continuing to the left.
- 2. You must score at least 500 points before you can "save" your points and begin recording a score.
- 3. You must remove at least one Die after each roll.
- 4. If you cannot set aside any Dice, that's a FARKLE! You lose your points for that turn only.
- 5. If you use all 6 Dice to create points, you can take an additional turn, but be careful you might FARKLE!
- 6. You begin the final round once someone has reached 10,000 or more points. Then each player gets one turn to try and beat their score.



Player 1	Player 2	Player 3	Player 4



#### Rules to Remember:

- 1. To begin, all players roll one Die. The player with the highest roll begins the game, with play continuing to the left.
- 2. You must score at least 500 points before you can "save" your points and begin recording a score.
- 3. You must remove at least one Die after each roll.
- 4. If you cannot set aside any Dice, that's a FARKLE! You lose your points for that turn only.
- 5. If you use all 6 Dice to create points, you can take an additional turn, but be careful you might FARKLE!
- 6. You begin the final round once someone has reached 10,000 or more points. Then each player gets one turn to try and beat their score.

## Terms of Use

Thank you so much for your download! This packet is for use in ONE classroom ONLY. Please, do not email it to your colleagues or upload it to a shared server. If you'd like to share it, please give them the link to this freebie.

I really appreciate your business and would be happy to respond to any questions, comments or concerns you have regarding this packet.

Feel free to email me at: thirdgradebookworm@gmail.com

Abby Spann © 2012-2013

# <u>Credits</u>



Graphics by L. Yates at Wild about Teaching!